


COM Express Basic Size Type 7 Module with Intel Atom® C3000 SoC

Features

- Intel Atom® Processor C3000 SoC (up to 16 cores), supports full virtualization (VT-d/VT-x)
- Up to 48GB ECC DDR4 memory at max. 2400MHz (and non-ECC supported)
- Up to 2x PCIe x8 Gen3 for flexible expansion
- Up to 4x 10GBASE-KR ports
- IEEE 1588 Precision Time Protocol (PTP) support for real-time applications
- Extreme Rugged operating temperature range:
 -40°C to +85°C (build option for eTEMP SKUs)
- Supports Smart Embedded Management Agent (SEMA) functions



Specifications

Core System

CPU

Intel Atom® Processor C3000 SoC, 14nm (formerly codename: "Denverton-NS")

Atom® C3808 2.0GHz 12MB, 25W (12C/2133MHz, eTEMP) Atom® C3708 1.7GHz 16MB, 17W (8C/2133MHz, eTEMP) Atom® C3708 1.7GHz 16MB, 17W (8C/2133MHz, eTEMP) Atom® C3508 1.6GHz 8MB, 12W (4C/1866MHz, eTEMP) Atom® C3308 1.6/2.1GHz 4MB, 10W (2C/1866MHz, eTEMP) Atom® C3958 2.0GHz 16MB, 31W (16C/2400MHz, by request) Atom® C3858 2.0GHz 12MB, 25W (12C/2400MHz, by request) Atom® C3758 2.2GHz 16MB, 25W (8C/2400MHz, by request) Atom® C3558 2.2GHz 8MB, 16W (4C/2133MHz, by request) Atom® C3538 2.1GHz 8MB, 15W (4C/2133MHz, by request) Atom® C3538 2.1GHz 8MB, 15W (4C/2133MHz, by request) Atom® C3538 1.5/2.2GHz 4MB, 9W (2C/1866MHz, by request)

Supports: Intel® Quick Assist Technology (Crypto and Compression accelerator), Intel® VT (including VT-x, VT-d, VT-x with Extended Page Tables), Intel® Turbo Boost Technology 2.0, Intel® SSE4.2, Intel® 64 Architecture, Intel® ISA compatibility, Intel® Execute Disable Bit, Intel® OS Guard, Intel® Secure Key, Intel® AES-NI, Intel® Security Hash Algorithm Extensions (SHA-1, SHA-256)

Note: Availability of features may vary between SoC SKUs

Метогу

Up to dual channel 2400/2133/1866 MHz DDR4 ECC (or non-ECC), up to 48GB in three SODIMM sockets

Notes: Memory frequency & capacity depends on SKUs; 3rd SO-DIMM supported by build option.

Embedded BIOS

AMI EFI with CMOS backup in 16MB SPI BIOS

Cacho

 $16 MB \ for \ C3708/C3958/C3758, \ 12 MB \ for \ C3808/C3858, \ 8 MB \ for \ C3508/C3558/C3538, \ 4 MB \ for \ C3308/C3338$

Expansion Busses

Up to 1 PCI Express x8 Gen3; CD connector (lanes 16-23 x8, x4, x2 (or x1), four controllers)

Up to 1 PCI Express x8 Gen3; AB & CD connector, lanes 0-7 (x8, x4, x2 (or x1), four controllers, dependent on GbE support)

LPC bus, SMBus (system), I²C (user) Note: PCI Express ports dependent on SoC SKU

SEMA Board Controller

Supports voltage/current monitoring, power sequence debug support, AT/ATX mode control, logistics and forensic information, flat panel control, general purpose I²C, failsafe BIOS (dual BIOS), watchdog timer and fan control.

Debug Headers

40-pin multipurpose flat cable connector for use with DB-40 debug module providing BIOS POST code LED, BMC access, SPI BIOS flashing, power testpoints, debug LEDs

MIPI60 header for debug of CPU (build option)

10G Ethernet

Intel® MAC/PHY

Intel® 10G Ethernet Controller integrated in SoC (two controllers)

10G Interface

Up to 4x 10GBASE-KR (bandwidth dependent on SoC SKU)

Ethernet

Intel® MAC/PHY

Intel® i210

Interface

10/100/1000 GbE connection

NC-SI

NC-SI supported on AB connector, connected to GbE controller



Specifications

Multi I/O and Storage

USB

Up to 2x USB 3.0/2.0 (USB 0,1), 2x USB 2.0 (USB 2,3) Note: USB ports dependent on SoC SKU

SATA

Up to 2x SATA 6Gb/s (SATA 0,1)
Note: SATA ports dependent on SoC SKU

Serial

2 UART ports with console redirection

GPIO/SD

4 GPO and 4 GPI (GPI with interrupt)

eMMC

eMMC 5.0 (build option) 8GB/16GB/32GB/64GB As storage device

Super I/O

Supported on carrier if needed (standard support for W83627DHG-P)

TPM (build option)

Chipset: Infineon Type: TPM 2.0

Power

Standard Input: ATX = $12V\pm5\%$ / $5Vsb\pm5\%$ or AT = $12V\pm5\%$ Wide Input: ATX = 8.5-20 V / $5Vsb\pm5\%$ or AT = 8.5-20 V Management: ACPI 5.0 compliant, Smart Battery support Power States: C1-C6, S0, S1, S4, S5, S5 ECO mode (Wake-on-USB S4, WOL S4/S5) ECO mode: Supports deep S5 mode for power saving

Mechanical and Environmental

Form Factor: PICMG COM.0, Rev 3.0 Type 7 Dimension: Basic size: 125 mm x 95 mm

Operating Temperature

Standard: 0°C to 60°C Extreme Rugged: -45°C to +85°C (optional by project basis, only for eTEMP SKUs)

Humidity

5-90% RH operating, non-condensing 5-95% RH storage (and operating with conformal coating)

Shock and Vibration

IEC 60068-2-64 and IEC-60068-2-27 MIL-STD-202F, Method 213B, Table 213-I, Condition A and Method 214A, Table 214-I, Condition D

HALT

Thermal Stress, Vibration Stress, Thermal Shock and Combined Test

Operating Systems

Standard Support

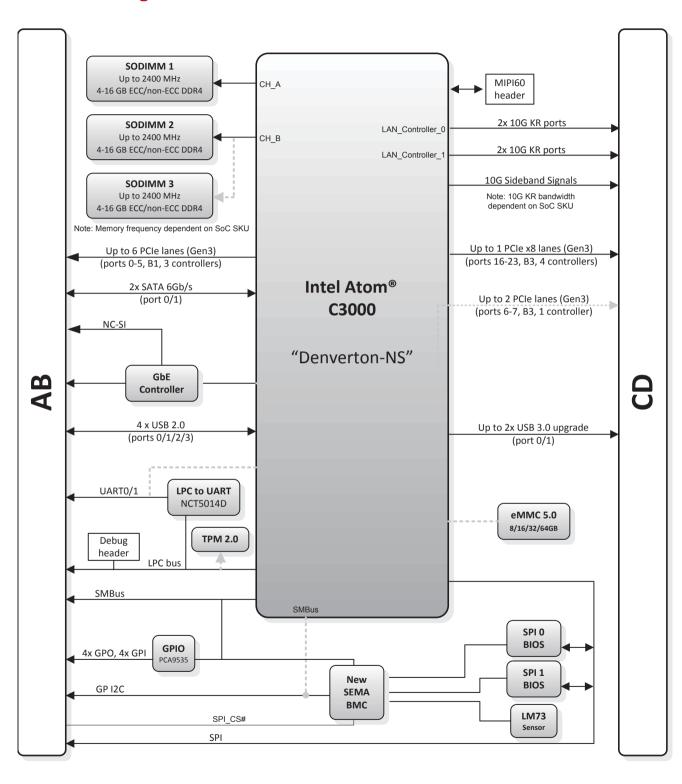
Windows Server 2012/2016 64-bit, Yocto Linux 64-bit)

Extended Support (BSP)

Yocto Linux 64-bit



Functional Diagram





Ordering Information

• Express-DN7-C3808

Basic size COM Express Type 7 module with Intel Atom® C3808, 12C (eTEMP)

Express-DN7-C3708

Basic size COM Express Type 7 module with Intel Atom® C3708, 8C (eTEMP)

Express-DN7-C3508

Basic size COM Express Type 7 module with Intel Atom® C3508, 4C (eTEMP)

Express-DN7-C3308

Basic size COM Express Type 7 module with Intel Atom® C3308, 2C (eTEMP)

Express-DN7-C3958

Basic size COM Express Type 7 module with Intel Atom® C3958, 16C

Express-DN7-C3858

Basic size COM Express Type 7 module with Intel Atom® C3858, 12C

Express-DN7-C3758

Basic size COM Express Type 7 module with Intel Atom® C3758, 8C

Express-DN7-C3558

Basic size COM Express Type 7 module with Intel Atom® C3558, 4C

Express-DN7-C3538

Basic size COM Express Type 7 module with Intel Atom® C3538, 4C

Express-DN7-C3338

Basic size COM Express Type 7 module with Intel Atom® C3338, 2C

Note: C3958, C3858, C3758, C3558, C3538, C3338 support by project basis

Accessories

Heat Spreaders

HTS-DN7-B

Heatspreader for Express-DN7 with threaded standoffs for bottom mounting

HTS-DN7-BT

Heatspreader for Express-DN7 with through hole standoffs for top mounting

Passive Heatsinks

THS-DN7-BL

Low profile heatsink for Express-DN7 with threaded standoffs for bottom mounting

THS-DN7-BTL

Low profile heatsink for Express-DN7 with through hole standoffs for top mounting

• THSH-DN7-BL

High profile heatsink for Express-DN7 with threaded standoffs for bottom mounting

Active Heatsink

THSF-DN7-BL

High profile heatsink with fan for Express-DN7 with threaded standoffs for bottom mounting

Starter Kit

Starterkit

COM Express Type 7 Starter Kit Plus-Full Fiber
COM Express Type 7 Starter Kit Plus-Full Copper
Note: Two starter kits are available: one supporting SPF+ and one supporting 10GBASE-T

10G BASE-KR Support

	C3808	C3708	C3508	C3308
LAN Controller 0 (Gb/s)	1	0	2.	.5
	2.	5	1	1
	1			
LAN Controller 1 (Gb/s)	1	0	2.	.5
	2.	5	1	1
	1			

	C3958	C3858	C3758	C3558	C3538	C3338
LAN Controller 0 (Gb/s)			10			2.5
			2.5			1
			1			
LAN Controller 1 (Gb/s)		10			2.5	
		2.5			1	
		1				

Combined throughput on all four ports is 20Gb/s

10GBASE-KR ports 0,1 are from LAN Controller 0 10GBASE-KR ports 2,4 are from LAN Controller 1

Notes

- * All specifications are subject to change without further notice.
- * "Build option" indicates an alternative BOM configuration to support additional or alternative functions that are not available on the standard product.

 Please contact our sales representatives.
- * All modules above support to connect to optical PHY as default. connect to copper PHY is by project basis

I/O support on different SOCs

compliant with PICMG definition

"Type7 module may supports more x1 root hubs in bucket one (B1). It's expected that future generation products may limit the number of available root hubs on bucket one (B1) to 2.

C3808, C3708, C3958, C3858, C3758 20 HSIO, 2CH DDR4, max. 48 GB DDR4

	B1				В3				В	4			E	32	
	3x	В			x8				Х	8			Х	8	
x4		x4	ļ		x4	>	(4	Х	4	>	< 4	х	4	х	4
x4 x2 x2	x2	х2	x2	x2	x2										
x1 x1	X'	1	x1	x1	x1	x1	x1								

for GbE

			,	,			
				B1			
				x8			
)	κ4			X4	1	
Х	2)	x2	Х	2	Χź	2
x1		x1		x1		x1	
						no G	bE

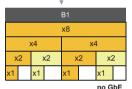
Dual layout supportss default GbE using last x1 in the B1 bucket alternative is no GbE but full PCIe x8 on B1.

B1: ports 0-7 B3: ports 16-23 B4: ports 24-31 B2: ports 8-15

C3558, C3538 12 HSIO, 2CH DDR4, max. 48 GB DDR4

		B1			В3				В	34			Е	32	
		x8			x8				х	:8			х	:8	
	x4	X-	4	х	4	X4	4	х	(4	х	4	>	(4	х	:4
x2															
x1															

for GhF



Dual layout suppors
default GbE using last x1 in the B1 bucket, alternative is no GbE but full PCle x8 on B1.

C3338 10 HSIO, 1CH DDR4, max. 16 GB DDR4

			B1						В3						B4		B2							
			x8						x8						x8			1	x8					
x4 x4				1		>	(4			χ	1	,	x4	×	(4		x4	x4						
	x2	x2	x2	x2 x2		x2 x2		x2	x2 x2		x2	x2	x2	x2 x2		x2	x2	x2						
	x1	x1	x1		x1	x1		x1		x1		x1	x1	x1	x1	x1	x1	x1	x1	x1				
			_		for ChE																			

x2

Dual layout supports default GbE using last x1 in the B1 bucket, alternative is no GbE but full PCle x8 on B1

C3508

8 HSIO2CH DDD4may 48 GB DDD4

	, 1131	OZCII D	DINHIIIa	x. 40 GD	DDIN											
			B1			В3				E	34			E	32	
Γ			x8			x8				>	(8			>	κ8	
Г		x4		x4	>	(4)	(4)	< 4	>	(4	>	(4	>	x4
	x2	x2	x2	x2	x2	x2	x2	x2	x2	x2	x2	x2	x2	x2	x2	x2
×	1	x1	x1	x1	x1	x1	x1	x1	x1	x1	x1	x1	x1 x1			



118	B 3 0	unar	ade
0	D 0.0	upgii	auc
0	1	2	3

for GbE

C3308 6 HSIO, 1CH DDR4, max. 16 GB DDR4

٠	•••	٠.٠	٠, .	•				х	• •		٠.٠	•																						
					В1									ВЗ								В	34							В	32			
Г					х8									х8								Х	:8							х	(8			_
x4			x4							χź	4			Х	:4			>	κ4			>	(4			х	:4			Х	(4			
	x2 x2		x2		x2		ΧŹ	2	x2 x2		>	x2		x2		x2		x2 x2		x2		x2 x2		x2 x2		2	2 x2		x2					
x 1	ı		x1		x1			x1		x1	(1 x1 x1 x1							x1							x1 x1 x1 x1						x1		x1	

USB 3.0 upgrade 0 1 2 3



